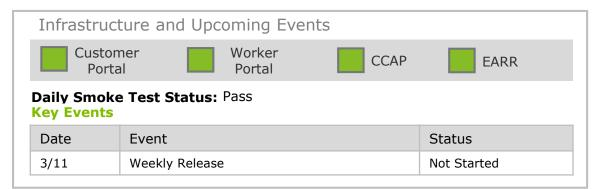
Production Daily Health Report

Monday March 6th, 2017 (10:00 AM EDT)



Notice	Status	Transferred	QC Passed	QC Pending	Held
DHS1605 -Benefit Decision Notice	Passed	Pending	0	374	0
DHS3503-Additional Documentation Required	Passed	Pending	0	137	0

Batches

Executed	Failed		Passed	Held / Not Scheduled*
71	0		71	248
Batch Name	Status		In	npact
Benefit Issuance	Passed			
Mass Update	Passed			
Self Service Portal	Passed			
Reports	Passed			
Support Functions	Passed			
Notices	Passed			
EDM	Passed			

Interfaces

Critical Trading Partner	Transfer Status	QC Status	Impact
MMIS	Passed	Passed	
FIS (EBT)	Passed	Passed	
Child Support	Passed	Passed	
SSA	Passed	Passed	
Bank of America	N/A	N/A	
Santander	N/A	N/A	
Welligent	N/A	N/A	
Carriers & NFP	Passed	Passed	
DCYF	Passed	Passed	

^{*}This includes jobs that are monthly that have not hit their execution date as well as jobs that have known issues.

RIBridges Top Issues Impacting Cases

Monday March 6th, 2017 (10:00 AM EDT)

Current Week		Previous Week
0	P1 Incidents	0
0	P2 incidents	0
864	P3 incidents	971
61	P4 incidents	63

P1 and P2 Issue Summary

Priority Issue Root cause Resolution

System Application Statistics

Below provides the applications that have been submitted into the system from September 12th to March 6th

Start of the Day

1,797
Scanned/Indexed

24,738

Processed*

55,531

Completed**

80,066

Total***



-62

Scanned/Indexed

-66

Processed

248

Completed

1,20

Total

End of the Day

1,735

Scanned/Indexed

24,672

Processed

55,779

Completed

82,186

Total

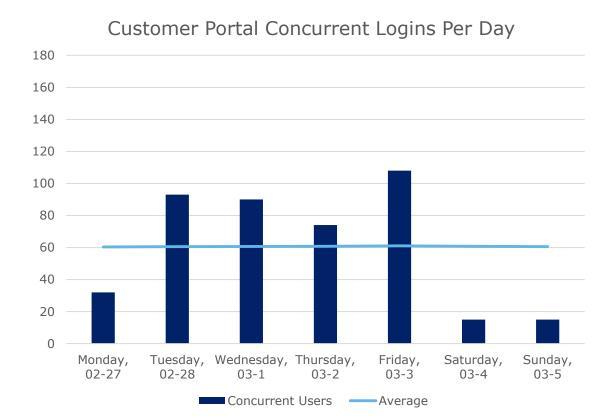
*** Total is the total number of applications present in the system

^{*} Processed applications have gone through the application registration process, but eligibility has not been run.

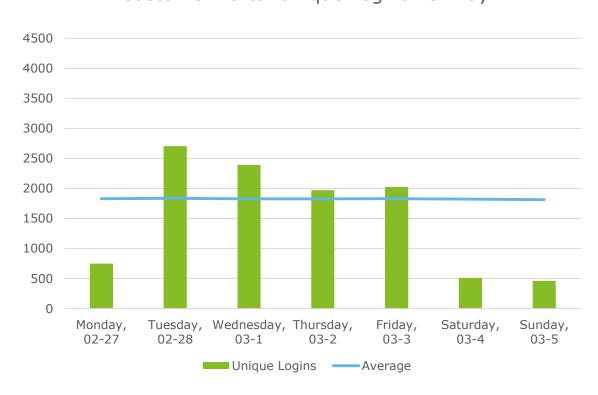
^{**} Completed applications have been processed and have had eligibility run.

RIBridges Technical Metrics – Customer Portal

Monday March 6th, 2017 (10:00 AM EDT)



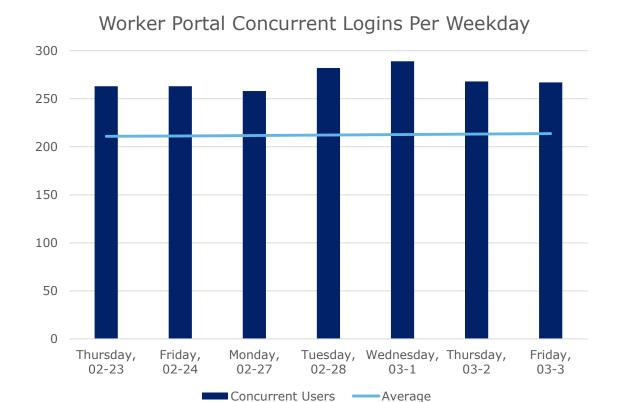
Customer Portal Unique Logins Per Day



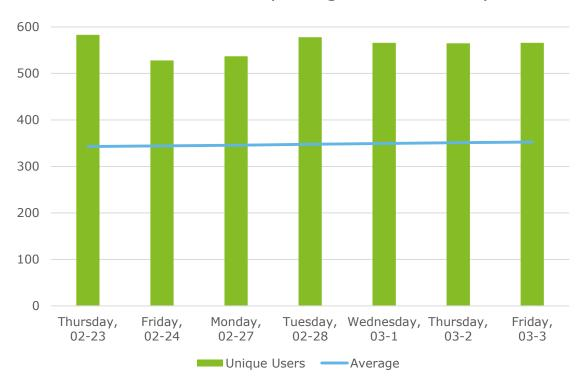
^{*}Concurrent is over five minutes

RIBridges Technical Metrics – Worker Portal

Monday March 6th, 2017 (10:00 AM EDT)



Worker Portal Unique Logins Per Weekday



^{*} Concurrent is over five minutes

^{**} Exact number of concurrent logins with no exclusions

^{*} Excludes Deloitte and contractor logins prior to 11/30.

^{**} Deloitte and contractor logins included 11/30 and on

RIBridges Technical Metrics – P2 Incident Report

Monday March 6th, 2017 (10:00 AM EDT)

P2 Cumulative Incidents Open by Day



RIBridges Technical Metrics – Agency Priority 3 Incidents (P3 Blockers)

Monday March 6th, 2017 (10:00 AM EDT)

Total Priority 3 Blocker* Incidents Open by Day

